Relaxation, thermalization, and Markovian dynamics of two spins coupled to a spin bath

H. De Raedt*

Zernike Institute for Advanced Materials, University of Groningen, Nijenborgh 4, NL-9747AG Groningen, The Netherlands

F. Jin

Institute for Advanced Simulation, Jülich Supercomputing Centre, Forschungszentrum Jülich, D-52425 Jülich, Germany

M. I. Katsnelson

Institute for Molecules and Materials, Radboud University, Heyendaalseweg 135, NL-6525AJ Nijmegen, The Netherlands

K. Michielsen

Institute for Advanced Simulation, Jülich Supercomputing Centre, Forschungszentrum Jülich, D-52425 Jülich, Germany and RWTH Aachen University, D-52056 Aachen, Germany (Received 19 July 2017; published 13 November 2017)

It is shown that by fitting a Markovian quantum master equation to the numerical solution of the time-dependent Schrödinger equation of a system of two spin-1/2 particles interacting with a bath of up to 34 spin-1/2 particles, the former can describe the dynamics of the two-spin system rather well. The fitting procedure that yields this Markovian quantum master equation accounts for all non-Markovian effects in as much the general structure of this equation allows and yields a description that is incompatible with the Lindblad equation.

DOI: 10.1103/PhysRevE.96.053306

I. INTRODUCTION

In laboratory experiments, a physical system of interest can never be considered as being completely isolated from its environment. Therefore, in their theoretical description, the quantum system of interest (henceforth called system) should be considered as an open quantum system, that is a system interacting with its environment. As most open quantum systems are way too complicated to be treated without making approximations, the standard procedure in theoretical treatments of open quantum systems is to derive closed approximate equations of motion of the system operators, a quantum master equation (QMEQ) from the underlying time-dependent Schrödinger equation (TDSE) by eliminating the environmental degrees of freedom [1-4]. Generically, such derivations involve the so-called Markov approximation, which is based on the assumption that the correlations of the bath degrees of freedom vanish on a short time span, short compared to the characteristic time scale of the system dynamics. When the time scale of the system is comparable to that of the decay of the bath correlations, the Markovian approximation may no longer be adequate [4-13].

Alternatively, without reference to any particular model, one may postulate a Markovian QMEQ for the density matrix which preserves positivity during the time evolution (i.e., a nonnegative definite density matrix at all times), as Lindblad did [4,14]. In this approach, the key question is then how to extract the parameters that enter the Lindblad QMEQ from the microscopic model of interest. In this paper, we adopt a similar strategy and use a least-square minimization procedure to extract the parameters of a Markovian QMEQ from data obtained by numerical solution of the TDSE of the system + bath.

As shown later in this paper, this Markovian QMEQ is not of the Lindblad form.

In the mathematically strict sense, the unitary Schrödinger dynamics of the system + bath is incompatible with the statement that one or more system operators exhibit exponential decay, the signature of Markovian behavior [15]. Therefore, even though the system + bath satisfies all the requirements for justifying a Markovian QMEQ description, when looked at in detail, the numerical solution of the TDSE of the system + bath may still reveal non-Markovian behavior (different from Poincaré cycles, which, for the quantum systems of interest, have astronomically large time scales). Indeed, such features are observed when solving the TDSE of spin-1/2 models [16,17]; see also later in this paper. Therefore, the central issue is not whether the dynamics of the system is described by a Markovian QMEQ because in a strict sense is not, but rather to what extent the Markovian QMEQ provides an accurate description of the system dynamics.

An earlier paper [18] addressed the question to what extent a QMEQ captures the salient features of the exact Schrödinger equation dynamics of a single spin coupled to a bath of spins. This question was answered by solving the TDSE of the whole system and subsequently fitting the data of the expectation values of the spin components to those of a Markovian OMEO. The main finding of that paper was that in all cases in which the approximations used to derive a Markovian QMEQ seem justified [4], the Markovian QMEQ obtained by least-square fitting to the data obtained by solving the TDSE of the whole system describes the dynamics of the single spin in contact with the spin bath rather well. In this case, the mathematical structure of the Markovian QMEQ is the same as that of the Bloch equation [19] and as a phenomenological description, the Markovian QMEQ offers no advantages over the latter. Of course, when the system contains more than one spin, the Bloch equation can no longer be used whereas a Markovian QMEQ still has the potential to describe the system dynamics.

^{*}Corresponding author: h.a.de.raedt@rug.nl

The main aim of this paper is to present a quantitative assessment of the Markovian QMEQ description in the case where the system consists of two spins instead of one and a Bloch-type description can no longer be used. Such system-bath spin models are relevant for the description of relaxation processes in nuclear magnetic and electron spin resonance [1,20–23] and have applications to quantum information processing [24,25]. By using these resonance techniques one can probe the dynamics of an individual spin but the two-spin dynamics is not directly accessible. However, with the advent of small quantum information processors such as the IBM Quantum Experience [26], a cloud-based platform for gate-based quantum computing, it may be possible to study the two-spin system dynamics in detail.

A second aim of this work is to use the two-spin system coupled to a heat bath as an instance to test one of the underlying assumptions of statistical mechanics, namely the assumption that a system interacting with a thermostat approaches thermal equilibrium. To this end, we study in detail how the two-spin system relaxes to a stationary state and scrutinize the conditions under which this stationary state approaches its thermal equilibrium state. Here and in the following, we use the term "the system thermalizes" if and only if there is evidence that the density matrix of the system relaxes to the thermal equilibrium state. In other words, it is not sufficient to show that the system energy relaxes to its thermal equilibrium value: all the expectation values of a complete set of system operators should relax to their respective thermal equilibrium values.

The paper is organized as follows. In Sec. II, we specify the Hamiltonians of the system, bath and system-bath interaction. Section III briefly reviews the numerical techniques that we use to solve the TDSE of the whole system, to compute the reduced density matrix, and to prepare the bath in the thermal state at a given temperature. We present simulation results that demonstrate that the method of preparation yields the correct thermal averages, study the relaxation to the stationary state and address the effects of the finite size of the bath on the thermalization. Section IV recapitulates the steps in the numerical procedure to extract a Markovian QMEQ from the data of the reduced density matrix obtained from the solution of the TDSE and presents some representative results. Rewriting the fitted Markovian QMEQ as a dynamical map [4], the matrix of coefficients that defines this map can be calculated numerically and is found to be indefinite instead of nonnegative definite, ruling out that the fitted Markovian QMEQ is of the Lindblad form. The paper concludes with the summary, given in Sec. V.

II. SYSTEM COUPLED TO A BATH: MODEL

The Hamiltonian of the system (S) + bath (B) takes the generic form

$$H = H_{\rm S} + H_{\rm B} + \lambda H_{\rm SB}.\tag{1}$$

The overall strength of the system-bath (SB) interaction is controlled by the parameter λ . In the present work, we limit ourselves to a system which consists of two spin-1/2 particles described by the two-site Heisenberg Hamiltonian,

$$H_{\rm S} = -J_{\rm S} \left(\sigma_1^x \sigma_2^x + \sigma_1^y \sigma_2^y + \sigma_1^z \sigma_2^z \right), \tag{2}$$

where $\sigma_n = (\sigma_n^x, \sigma_n^y, \sigma_n^z)$ denote the Pauli-spin matrices for spin-1/2 particle n. Throughout the present paper, we adopt units such that $\hbar = 1$, express time in units of $1/4|J_S|$, and to limit the amount of data, we confine ourselves to the case $J_S = -1/4$, i.e., the system is described by the isotropic antiferromagnetic Heisenberg model. For later reference, it is useful to recall here that the ground state of the latter model is the singlet state defined by

$$|S\rangle = \frac{1}{\sqrt{2}}(|\uparrow\downarrow\rangle - |\downarrow\uparrow\rangle),\tag{3}$$

and that, in the units adopted in this paper, the ground-state energy is $E_{\text{singlet}} = -3/4$.

We consider two extreme cases for the interaction of the two-spin system with the spin bath. In the first case, each system spin is connected to one, different bath spin. The Hamiltonian of the system-bath interaction reads

$$H_{SB} = -J_{n,1}^{x} \sigma_{n}^{x} \sigma_{1}^{x} - J_{n,1}^{y} \sigma_{n}^{y} \sigma_{1}^{y} - J_{n,1}^{z} \sigma_{n}^{z} \sigma_{1}^{z} - J_{m,2}^{x} \sigma_{m}^{x} \sigma_{2}^{x} - J_{m,2}^{y} \sigma_{m}^{y} \sigma_{2}^{y} - J_{m,2}^{z} \sigma_{m}^{z} \sigma_{2}^{z},$$

$$(4)$$

where n and m are chosen randomly from the set $\{3, \ldots, N_{\rm B} + 2\}$ such that $n \neq m$. Here and in the following $N_{\rm B}$ denotes the number of bath spins. The $J_{n,1}^{\alpha}$ and $J_{m,2}^{\alpha}$ are real-valued random numbers in the range [-J, +J]. As the system-bath interaction strength is controlled by λ , we may set J = 1/4 without loss of generality.

In the second case, each system spin is connected to all the bath spins. The Hamiltonian for the system-bath interaction reads

$$H_{\text{SB}} = -\sum_{i=1}^{2} \sum_{n=3}^{N_{\text{B}}+2} \left(J_{n,j}^{x} \sigma_{n}^{x} \sigma_{j}^{x} + J_{n,j}^{y} \sigma_{n}^{y} \sigma_{j}^{y} + J_{n,j}^{z} \sigma_{n}^{z} \sigma_{j}^{z} \right). \quad (5)$$

In this case, $||H_{SB}|| = \mathcal{O}(N_B)$. Hence, unlike for Eq. (4) for which the system-bath interaction does not depend on the number of bath spins, for Eq. (5) the system-bath interaction increases as the number of bath spins increases [18].

For the spin bath we also consider two alternatives. The first is a ring with Hamiltonian

$$H_{\rm B} = -\sum_{n=3}^{N_{\rm B}+2} \left(K_n^x \sigma_n^x \sigma_{n+1}^x + K_n^y \sigma_n^y \sigma_{n+1}^y + K_n^z \sigma_n^z \sigma_{n+1}^z \right) - \sum_{n=3}^{N_{\rm B}+2} \left(h_n^x \sigma_n^x + h_n^z \sigma_n^z \right).$$
 (6)

We use Eq. (6) in two very different forms. In one form, we take all the K_n^x 's, K_n^y 's, and K_n^z 's to be uniform random numbers in the range [-K,+K] and the fields h_n^x and h_n^z to be uniform random numbers in the range $[-h_B^x, +h_B^x]$ and $[-h_B^z, +h_B^z]$, respectively. For random couplings and random fields, it is unlikely that the model Eq. (6) is integrable (in the Bethe-Ansatz [27–29] sense) or has any other special features such as conserved magnetization etc. In the other form, we take $K_n^x = K_n^y = K_n^z = K$ and $h_n^x = h_n^z = 0$ for all n. Then, Eq. (6) is just the Hamiltonian of the isotropic Heisenberg ring, which is known to be integrable (in the Bethe-Ansatz sense). Thus, a comparison of the results obtained by using these two extreme

forms allows us to gauge the importance of integrablility for the relaxation and thermalization processes of interest.

As the second model for the spin bath, we consider a spinglass defined by the Hamiltonian

$$H_{\rm B} = -\sum_{m,n=3}^{N_{\rm B}+2} \left(K_{m,n}^x \sigma_m^x \sigma_n^x + K_{m,n}^y \sigma_m^y \sigma_n^y + K_{m,n}^z \sigma_m^z \sigma_n^z \right) - \sum_{n=3}^{N_{\rm B}+2} \left(h_n^x \sigma_n^x + h_n^z \sigma_n^z \right), \tag{7}$$

where the $K_{m,n}^x$'s, $K_{m,n}^y$'s, and $K_{m,n}^z$'s are uniform random numbers in the range [-K,+K] and the prime on the summation sign indicates that contributions with m=n are excluded. Because Eq. (7) contains $(N_B-1)N_B$ spin-spin coupling terms instead of the N_B coupling terms in Eq. (6), it takes a factor N_B-1 more CPU time to solve the TDSE for the same length of time interval. Therefore, in particular for $N_B > 28$, we use Eq. (7) judiciously.

The bath Hamiltonian Eq. (6) with random couplings and fields has the property that the distribution of nearest-neighbor energy levels is Wigner-Dyson-like, suggesting that the corresponding classical baths exhibit chaos. Earlier work along the lines presented in the present paper has shown that spin baths with a Wigner-Dyson-like distribution are more effective as sources for fast decoherence than spin baths with Poisson-like distribution [30]. Fast decoherence is a prerequisite for a system to exhibit fast relaxation to the thermal equilibrium state [16,31]. Extensive simulation work on spin-baths with very different degrees of connectivity [32–36] suggests that as long as there is randomness in the system-bath coupling and randomness in the intrabath coupling, the simple model Eq. (6) may be considered as a generic spin bath. However, as we show below, the details of the relaxation process change if we use as a model of the bath Eq. (7) instead of Eq. (6).

III. QUANTUM DYNAMICS OF THE WHOLE SYSTEM

The time evolution of a closed quantum system defined by Hamiltonian Eq. (1) is governed by the TDSE,

$$i\frac{\partial}{\partial t}|\Psi(t)\rangle = H|\Psi(t)\rangle.$$
 (8)

The pure state $|\Psi(t)\rangle$ of the whole system S + B evolves in time according to

$$|\Psi(t)\rangle = e^{-itH}|\Psi(0)\rangle = \sum_{i=1}^{D_{\rm S}} \sum_{p=1}^{D_{\rm B}} c(i,p,t)|i,p\rangle, \qquad (9)$$

where $D_{\rm S}=4$ and $D_{\rm B}=2^{N_{\rm B}}$ are the dimensions of the Hilbert space of the system and bath, respectively. The coefficients $\{c(i,p,t)\}$ are the complex-valued amplitudes of the corresponding elements of the set $\{|i,p\rangle\}$ which denotes the complete set of orthonormal states in the up-down basis of the system and bath spins.

The size of the quantum systems that can be simulated, that is the size for which Eq. (9) can actually be computed, is primarily limited by the memory required to store the pure state.

Solving the TDSE requires storage of all the complex numbers $\{c(i,p,t)|i=1,\ldots,4,p=1,\ldots,2^{N_{\rm B}}\}$. Clearly, the amount of memory that is required is proportional to $2^{N_{\rm B}+2}$, which increases exponentially with the number of spins of the bath. Using 64-bit floating-point arithmetic (corresponding to $16=2^4$ bytes for each complex number), representing a pure state of $N_{\rm B}+2$ spin-1/2 particles on a digital computer requires at least $2^{N_{\rm B}+6}$ bytes. For example, for $N_{\rm B}=22$ ($N_{\rm B}=34$) we need at least 256 MB (1 TB) of memory to store a single state $|\Psi(t)\rangle$. In practice we need storage for three vectors, and memory for communication buffers, local variables, and the code itself.

From a numerical-analysis viewpoint, the real-time propagation by e^{-itH} is best carried out by means of the Chebyshev polynomial algorithm [37–40]. This algorithm is known to yield results that are very accurate (close to machine precision), independent of the time step used [41]. A disadvantage of this algorithm is that, especially when the number of spins exceeds 28, it consumes significantly more CPU and memory resources than a Suzuki-Trotter product-formula based algorithm [41].

Advancing a pure state by one time step τ by a Suzuki-Trotter product-formula based algorithm can symbolically be written as $|\Psi\rangle \leftarrow U_K \dots U_1 |\Psi\rangle$, where the U's are sparse unitary matrices with a relatively complicated structure. A characteristic feature of the problem at hand is that for most of the U's, all elements of the set $\{c(i,p,t)|i=1,\dots,4,p=1,2^{N_{\rm B}}\}$ are involved in the operation. This translates into a complicated scheme for efficiently accessing memory, which in turn requires a sophisticated MPI communication scheme on a distributed memory system [42]. The CPU time required for one such typical U-operation also increases exponentially with the number of spins.

Using the latter to solve the TDSE for $0 \le t \le 200$ and $N_{\rm B} + 2 = 36$ requires somewhat more than 1 TB of memory and takes about 15 hours of elapsed time, using 131072 IBM BlueGene/Q cores. The Chebyshev polynomial algorithm takes about 3 times this amount of resources. Therefore, we only use the latter to verify that the numerical results of the product-formula based algorithm are, for practical purposes, as good as the numerically exact results and then use the product-formula based for the production runs.

We end this section by addressing an important aspect of the simulation procedure. As is clear from the presentation of the various Hamiltonians, we often use randomly chosen couplings. Likewise, to prepare the initial state of the bath (see Sec. III C), we also use random numbers. In practice, all the random numbers that are required to define the interactions and to construct the initial state are generated afresh for each simulation run. In other words, we may expect that our numerical results show fluctuations due to that the interactions or initial states are unlikely to be the same. However, as the data presented in this paper show, the conclusions that can be drawn from the data are robust in the sense that they do not seem to depend on different random choices of couplings and initial states. We adopt a similar strategy to explore the parameter space, which is huge. Instead of picking a particular point in this space and making small excursions away from it, we pick a few of these points randomly. Provided that the conclusions do no significantly depend on this random picking of parameters, which seems to be the case for points in parameters space that we have explored, it is unlikely that we are drawing these conclusions on the basis of data obtained for special points in parameter space.

A. Density matrix

According to quantum theory, observables are represented by Hermitian matrices and the correspondence with measurable quantities is through their averages defined as [43,44]

$$\langle \mathcal{A}(t) \rangle = \mathbf{Tr} \ \rho(t) \mathcal{A} = \mathbf{Tr} \ \rho \mathcal{A}(t),$$
 (10)

where A denotes a Hermitian matrix representing the observable, $\rho(t)$ is the density matrix of the whole system S+B at time t, and \mathbf{Tr} denotes the trace over all states of the whole system S+B.

The state of the system S is completely described by the reduced density matrix,

$$\rho_{\rm S}(t) \equiv \mathbf{Tr}_{\rm B} \rho(t),$$
(11)

where $\rho(t)$ is the density matrix of the whole system S + B at time t, \mathbf{Tr}_{B} denotes the trace over the degrees of freedom of the bath, and $\mathbf{Tr}_{S}\rho_{S}(t) = \mathbf{Tr} \ \rho(t) = 1$.

For numerical purposes it is convenient to express 4×4 matrices in terms of the sixteen 4×4 matrices defined by $\{\mathbf{e}_0,\dots,\mathbf{e}_{15}\} \equiv \{\mathbb{I}_1\otimes\mathbb{I}_2,\sigma_1^x\otimes\mathbb{I}_2,\sigma_1^y\otimes\mathbb{I}_2,\sigma_1^z\otimes\mathbb{I}_2,\mathbb{I}_1\otimes\sigma_2^x,\mathbb{I}_1\otimes\sigma_2^x,\sigma_1^x\otimes\sigma_2^x,\sigma_1^y\otimes\sigma_2^y,\sigma_1^z\otimes\sigma_2^z,\sigma_1^x\otimes\sigma_2^y,\sigma_1^y\otimes\sigma_2^y,\sigma_1^z\otimes\sigma_2^z,\sigma_1^x\otimes\sigma_2^y,\sigma_1^y\otimes\sigma_2^z,\sigma_1^z\otimes\sigma_2^y,\sigma_1^z\otimes\sigma_2^z,\sigma_1^z\otimes\sigma_2^z,\sigma_1^z\otimes\sigma_2^z,\sigma_1^z\otimes\sigma_2^z,\sigma_1^z\otimes\sigma_2^z,\sigma_1^z\otimes\sigma_2^z,\sigma_1^z\otimes\sigma_2^z,\sigma_1^z\otimes\sigma_2^z,\sigma_1^z\otimes\sigma_2^z,\sigma_1^z\otimes\sigma_2^z,\sigma_1^z\otimes\sigma_2^z,\sigma_1^z\otimes\sigma_2^z,\sigma_1^z\otimes\sigma_2^z,\sigma_1^z\otimes\sigma_2^z,\sigma_1^z\otimes\sigma_2^z,\sigma_1^z\otimes\sigma_2^z,\sigma_1^z\otimes\sigma_2^z$

$$\rho_{S}(t) = \frac{1}{4} \sum_{i=0}^{15} \rho_{i}(t) \mathbf{e}_{i}, \qquad (12)$$

where all the $\rho_i(t)$ are real numbers. From Eq. (12) it follows immediately that

$$\rho_i(t) = \mathbf{Tr}_{S} \ \rho_{S}(t) \mathbf{e}_i = \mathbf{Tr} \ \rho(t) \mathbf{e}_i, \tag{13}$$

and that $\rho_0(t) = 1$ because $\mathbf{Tr}_S \rho_S(t) = 1$. Equation (13) shows that $\rho_i(t)$ is nothing but the expectation value of the operator \mathbf{e}_i , as measured with respect to the whole system.

B. Random-state technology

If the numerical solution of the TDSE for a pure state of $N_{\rm B}+2$ spins already requires resources that increase exponentially with the number of spins of the bath, computing Eq. (10) seems an even more daunting task. Fortunately, we can make use of the "random-state technology" to reduce the computational cost to that of solving the TDSE for one pure state [45]. The key is to note that if $|\Phi\rangle$ is a pure state, picked randomly from the $D=2^{N_{\rm B}+2}$ -dimensional unit hypersphere, one can show, in general, that for Hermitian matrices X [45–50],

$$\mathbf{Tr} \ X \approx D\langle \Phi | X | \Phi \rangle. \tag{14}$$

As shown in Appendix A, if D is large the statistical errors resulting from approximating $\operatorname{Tr} X$ by $D\langle \Phi | X | \Phi \rangle$ are small. For large baths, this property makes the problem amenable

to numerical simulation. Therefore, from now on, we replace the "**Tr**" by a matrix element of a random pure state whenever the trace operation involves a number of states that increases exponentially with the number of spins (in the present case, bath spins only). In practice, as the dimension of the Hilbert space of the bath may be assumed to be large, we can, using this "random-state technology," replace the trace operation in Eq. (10) by solving the TDSE with the initial state

$$|\Psi\rangle = \sqrt{D\rho}|\Phi\rangle,\tag{15}$$

such that

$$\langle \mathcal{A}(t) \rangle \approx \langle \Psi | \mathcal{A}(t) | \Psi \rangle = \langle \Psi(t) | \mathcal{A} | \Psi(t) \rangle.$$
 (16)

Similarly, we may compute the trace over the bath degrees of freedom as

$$(\mathbf{Tr}_{\mathbf{B}}\mathcal{A}\rho(t))_{i,j} \approx \sum_{p=1}^{D_{\mathbf{B}}} c^*(i,p,t)c(j,p,t) \langle i,p|\mathcal{A}|j,p\rangle, \quad (17)$$

and the expectation values of the operators \mathbf{e}_i are given by

$$\rho_i(t) \approx \langle \Psi(t) | \mathbf{e}_i | \Psi(t) \rangle, \quad i = 1, \dots, 15.$$
(18)

C. Thermal equilibrium state

As a first check on the numerical method, it is of interest to simulate the case in which the system+bath is initially in thermal equilibrium and study the effects of the bath size $N_{\rm B}$ and system-bath interaction strength λ on the expectation values of the system spins. The procedure is as follows. First, we generate a thermal random state of the whole system, meaning that

$$|\Phi(\beta)\rangle = \frac{e^{-\beta H/2}|\Phi\rangle}{\langle\Phi|e^{-\beta H}|\Phi\rangle^{1/2}},$$
 (19)

where β denotes the inverse temperature. As one can show that for any observable A(t) [45],

$$\langle \mathcal{A}(t) \rangle = \frac{\text{Tr } e^{-\beta H} \mathcal{A}(t)}{\text{Tr } e^{-\beta H}} \approx \langle \Phi(\beta) | \mathcal{A}(t) | \Phi(\beta) \rangle,$$
 (20)

we can use $\langle \Phi(\beta)|\mathcal{A}(t)|\Phi(\beta)\rangle$ to estimate $\langle \mathcal{A}(t)\rangle$. As shown in Appendix A, in general, we may expect the statistical errors incurred by approximation Eq. (20) to vanish exponentially with the number of spins.

As $e^{-\beta H}$ commutes with e^{-itH} , $\langle A(t) \rangle = \langle A(t=0) \rangle$ is time independent. Excluding the trivial case that [H, A(t)] = 0, $\langle \Phi(\beta) | A(t) | \Phi(\beta) \rangle = \langle \Phi(\beta) | e^{+itH} A e^{-itH} | \Phi(\beta) \rangle$ depends on time. Indeed, in general, the random-state $|\Phi(\beta)\rangle$ is unlikely to be an eigenstate of H. Therefore, the simulation data obtained by solving the TDSE with $|\Phi(\beta)\rangle$ as the initial state should display some time dependence and, indeed, that is what our simulation data shows. However, from Appendix A, it follows directly that such statistical fluctuations vanish very fast with the number of spins, a fact which is also corroborated by our simulation data (not shown). Therefore, although using "random-state technology" introduces artifacts in the form of statistical fluctuations, for all purposes considered in this paper, the magnitudes of these fluctuations are so small that they can safely be neglected.

In Table I we present simulation results of the system energy $\langle H_S \rangle$ and system-bath energy $\lambda \langle H_{SB} \rangle$, calculated according

TABLE I. Simulation data for the system energy and the systembath energy as obtained from Eq. (20) using the thermal random-state Eq. (19) with $\beta=5$. The Hamiltonian of the system-bath interaction and spin bath are given by Eqs. (4) and (6), respectively. The first row lists the exact result $E_{\rm S}(\beta=5)=-0.730$ of the isolated two-spin system, the exact ground-state energy being $E_0=-0.750$. The data of columns 3, 4 and 5, 6 were obtained from different realizations of the thermal random-state and interaction parameters $J_{n,1}^{\alpha}$, $J_{m,2}^{\alpha}$, and K_n^{α} ; see Eqs. (4) and (6).

λ	$N_{\rm B}$	$\langle H_{ m S} angle$	$\lambda \langle H_{ m SB} angle$	$\langle H_{ m S} angle$	$\lambda \langle H_{ m SB} angle$
0	_	-0.730	0	-0.730	0
0.125	16	-0.728	-0.378×10^{-1}	-0.731	-0.173×10^{-1}
0.125	18	-0.728	-0.335×10^{-1}	-0.715	-0.098×10^{-1}
0.125	20	-0.725	-0.216×10^{-1}	-0.742	-0.117×10^{-1}
0.125	22	-0.732	-0.452×10^{-1}	-0.728	-0.399×10^{-1}
0.125	24	-0.727	-0.259×10^{-1}	-0.720	-0.045×10^{-1}
0.250	16	-0.737	-0.147×10^{-1}	-0.726	-0.432×10^{-1}
0.250	18	-0.730	-0.075×10^{-1}	-0.718	-0.291×10^{-1}
0.250	20	-0.727	-0.215×10^{-1}	-0.723	-0.395×10^{-1}
0.250	22	-0.730	-0.234×10^{-1}	-0.728	-0.330×10^{-1}
0.250	24	-0.732	-0.181×10^{-1}	-0.724	-0.310×10^{-1}
0.500	16	-0.705	-0.612×10^{-1}	-0.719	-0.423×10^{-1}
0.500	18	-0.689	-1.102×10^{-1}	-0.715	-0.665×10^{-1}
0.500	20	-0.717	-0.473×10^{-1}	-0.716	-0.514×10^{-1}
0.500	22	-0.719	-0.472×10^{-1}	-0.721	-0.661×10^{-1}
0.500	24	-0.712	-0.496×10^{-1}	-0.711	-0.687×10^{-1}

to Eq. (20). The Hamiltonian of the system-bath interaction and spin bath are given by Eqs. (4) and (6), respectively, $N_{\rm B}=16,18,20,22,24$ and $\lambda=0.125,0.25,0.5$. For reference, we note that the ground state energy of the system in the singlet state is equal to -3/4=0.75. As Table I shows, $\langle H_{\rm S} \rangle \approx -0.73$, hence, for the system being studied, $\beta=5$ corresponds to a fairly low temperature.

The data of columns 3, 4 and 5, 6 were obtained for different realizations of the system-bath and bath interaction parameters and different realizations of the thermal random states, giving some indication of the statistical fluctuations stemming from both the use of random couplings and different realizations of the thermal random states.

The results of the system-bath energy $\lambda \langle H_{SB} \rangle$ for different λ give an indication for the range of λ for which the systembath interaction may be considered to be a perturbation. Taking into account the statistical fluctuations, we conclude from the data of Table I that for $\beta = 5$, $\lambda = 0.5$ may be outside the perturbative regime while $\lambda = 0.125, 0.25$ are not. Disregarding statistical fluctuations, the data of Table I obtained with H_{SB} given by Eq. (4) do not show a clear signal of a dependence on the number of bath spins $N_{\rm B}$. From a standard perturbation expansion, it follows that the perturbative regime grows as β decreases. Hence, the statement that $\lambda = 0.5$ may be outside the perturbative regime does not necessarily hold for say $\beta = 1$ and, in fact, it does not (data not shown). From Table I it is also clear that the system-bath energy $\lambda \langle H_{SB} \rangle$ may vary considerably from one realization to another, which in view of the random choices of the couplings is not a surprise.

In the case that we use system-bath interaction Hamiltonian Eq. (5), each system spin interacts with each of the $N_{\rm B}$ bath

spins. Therefore, the system-bath energy is proportional to $N_{\rm B}$, in contrast to the case of Hamiltonian Eq. (4) in which the system-bath energy is of order one. In this respect, the system-bath interaction Hamiltonian Eq. (5) is not different from, e.g., the standard spin-boson model [4]. Taking into account that when using Eq. (5) the effective system-bath interaction is proportional to $\lambda N_{\rm B}$ instead of proportional to λ , the simulation data obtained by using Eq. (5) instead of Eq. (4) are similar to those shown in Table I and are therefore not shown.

In general, to determine whether the system-bath interaction is weak or not, we adopt a pragmatic approach: we simply compute the averages and compare them with the theoretical results of the isolated system. The coupling λ is considered to be small enough if the averages and theoretical results agree within a few percent.

D. Relaxation to a stationary state

In this and the sections that follow, the random-state approach with H replaced by $H_{\rm B}$ is used to construct the thermal equilibrium state of the bath, that is

$$|\Phi(\beta)\rangle = \frac{e^{-\beta H_{\rm B}/2}|\Phi\rangle}{\langle\Phi|e^{-\beta H_{\rm B}}|\Phi\rangle^{1/2}},\tag{21}$$

where $|\Phi\rangle$ denotes a random state of the bath only.

In Fig. 1, we present typical simulation results of the system energy and system entropy as a function of time and for three different initial states and $\beta = 1$. These results illustrate:

- (i) a bath of $N_{\rm B}=20$ is sufficiently large to let the system relax to a stationary state;
- (ii) if the energy of the initial state of the system $(\langle H_{\rm S}(t=0)\rangle = -0.75)$ is much smaller than the thermal energy of the isolated system, the system energy in the stationary state is smaller than the latter and the entropy is a monotonically increasing function of time, indicating that the system only gains energy from the bath, see Fig. 1(a);
- (iii) if the energy of the initial state of the system $(\langle H_{\rm S}(t=0)\rangle = -0.25)$ is close to the system energy $E_{\rm S}(\beta=1) = -0.223$ in the thermal equilibrium state, the stationary state is (very) close to the thermal equilibrium state at $\beta=1$, see Fig. 1(b);
- (iv) if the energy of the initial state of the system $(\langle H_{\rm S}(t=0)\rangle = +0.25)$ is larger than the thermal energy of the isolated system, the system energy in the stationary state is larger than the latter and the entropy is not a monotonic function of time, indicating that the system not only releases energy into the bath but also gains energy from the bath, see Fig. 1(c).

Qualitatively, these conclusions are corroborated by the results at low temperature $\beta=5$, shown in Fig. 2. Note that the data presented in Fig. 2 have been obtained for a spin bath, the Hamiltonian of which is very different from the one used to produce the data shown in Fig. 1. The time scale of the relaxation process obtained using a spin-glass-type bath and the ring with random interactions seem quite different but that is primarily a trivial effect of taking different temperatures ($\beta=1$ in Fig. 1 and $\beta=5$ in Fig. 2). Generally speaking, the relaxation time of the bath is determined by βK and the connectivity of the bath spins. In general, this is a quite complicated issue with quite some exceptional cases and

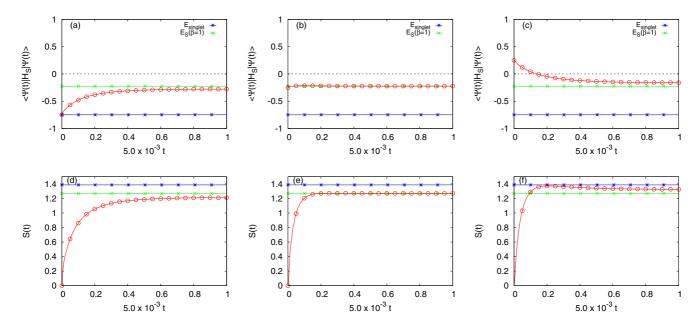


FIG. 1. Time dependence of the energy (open circles, a–c) and entropy (open circles, d–f) of the two-spin system in contact with a spin bath at moderate temperature, as obtained from the solution of the TDSE for three different initial states $|\psi\rangle \otimes |\Phi(\beta=1)\rangle$ where $|\Phi(\beta=1)\rangle$ denotes a thermal random-state Eq. (21) of the bath only. The system Hamiltonian is given by Eq. (2) with $J_S=1/4$ (antiferromagnetic Heisenberg model). The Hamiltonian of the system-bath interaction and spin-glass bath are given by Eqs. (4) and (7), respectively. The number of bath spins is $N_B=20$, K=1/2, $h_B^x=h_B^z=0$. The system-bath interaction strength is $\lambda=0.5$. (a) $|\psi\rangle=|S\rangle$, where $|S\rangle$ is the singlet state as given by Eq. (3); (b) $|\psi\rangle=|\uparrow\downarrow\rangle$; (c) $|\psi\rangle=|\uparrow\uparrow\rangle$. Stars in (a–c): ground-state energy of the isolated two-spin system; crosses in (d–f): entropy of the isolated two-spin system at $\beta=1$; stars in (d–f): maximum entropy of the isolated two-spin system; crosses in (d–f): entropy of the isolated two-spin system at $\beta=1$.

different aspects [16,30–36]. In this paper, we have used this knowledge to select baths that ensure relaxation to equilibrium.

Both the results presented in Figs. 1 and 2 strongly suggest that for finite spin baths ($N_{\rm B} \le 34$), the stationary state depends on the initial state of the system. From statistical mechanics we may expect that the stationary state will approach the thermal state of the isolated system as $N_{\rm B} \to \infty$ because the system-bath interaction is weak. We scrutinize this expectation by performing simulations for different $N_{\rm B}$.

As spin-bath Hamiltonians, we consider Eqs. (6) and (7), but in contrast to all other results presented in this paper, which are obtained with all couplings between the bath spin chosen randomly, in this particular case we take the couplings in Eqs. (6) to be uniform (i.e., $K_n^x = K_n^y = K_n^z = K$ for all n, no randomness). In other words, we compare TDSE data obtained with the isotropic antiferromagnetic Heisenberg ring (integrable bath) and a fully connected spin-glass model with random couplings.

In Fig. 3, we show how the system energy in the stationary state, i.e., the value of the system energy at the end of the simulation run, changes with the number of spins $N_{\rm B}$ of the spin bath. Finite-size scaling results for the integrable spin-bath (Heisenberg antiferromagnet) Eq. (6) are presented in Fig. 3(a). The least-square fitting of $a+bN_{\rm B}^{-1}$ (with $N_{\rm B}=14,16,18,20,22,24,28,32,34$) to the data yields $a\approx-0.21$ and $b\approx1.58$, with a RMSE of about 0.0031 (data not shown). On the other hand, the least-square fitting of $a+bN_{\rm B}^{-c}$ to the data yields $a\approx-0.20$, $b\approx2.39$, and $c\approx1.12$ with a RMSE of about 0.0026 and is shown as the solid line in Fig. 3(a).

Apparently, in the case of the integrable baths with up to $N_{\rm B}=34$ spins, it is not easy to tell whether the system energy will converge to the correct one of the isolated system as $N_{\rm B}\to\infty$ but at least the data do not indicate otherwise.

In Fig. 3(b) we show the results of the same analysis except that we used the fully connected random-coupling spin bath [Eq. (7)] instead of the integrable bath. The least-square fitting of $a + bN_{\rm B}^{-3/2}$ (with $N_{\rm B} = 14,16,18,20,22,24,28,32$) to the data yields $a \approx -0.23$ and $b \approx 6.10$, with a RMSE of about 0.006 (data not shown). On the other hand, the least-square fitting of $a + bN_{\rm B}^{-c}$ to the data yields $a \approx -0.22$, $b \approx 12.87$ and $c \approx 1.82$ with a RMSE of about 0.005 and is shown as the solid line in Fig. 3(b). For both fits, the extrapolated system energies (the values of a) are in good agreement with the thermal energy of the isolated system ($E_{\rm S}(\beta = 1) = -0.223$).

In general, the effect of the bath size on the system energy (and entropy) becomes more pronounced as the temperature of the bath decreases. For instance, looking at Fig. 2(b), it is clear that for a bath of $N_{\rm B}=20$ spins at $\beta=5$, the system energy (≈-0.30) is far off from its thermal equilibrium value -0.73. Increasing the size of the bath to $N_{\rm B}=28$ spins yields a smooth curve for the system energy as a function of time with a value of (≈-0.59) for long times (data not shown). Thus, for $\beta=5$, system energy changes by a factor of two if the bath size changes from $N_{\rm B}=20$ to $N_{\rm B}=28$, a change which is much larger than in the case of $\beta=1$ (see Fig. 3). Unfortunately, our computer budget does not allow a systematic study of the finite-size scale of the approach to thermal equilibrium for all the cases explored in this paper.

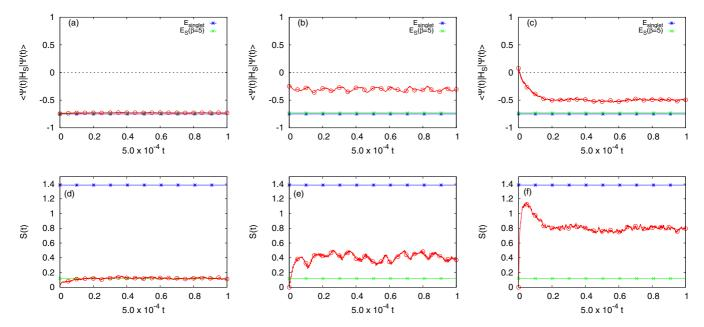


FIG. 2. Time dependence of the energy (open circles, a–c) and entropy (open circles, d–f) of the two-spin system in contact with a spin bath at low temperature, as obtained from the solution of the TDSE with the initial state $|\psi\rangle\otimes|\Phi(\beta=5)\rangle$. The system Hamiltonian is given by Eq. (2) with $J_S=1/4$ (antiferromagnetic Heisenberg model). The Hamiltonian of the system-bath interaction and spin bath are given by Eqs. (4) and (6), respectively. The number of bath spins is $N_B=20$, K=1, $h_B^x=h_B^z=1/4$. The system-bath interaction strength is $\lambda=0.25$. (a) $|\psi\rangle=|S\rangle$, where $|S\rangle$ denotes the singlet state given by Eq. (3); (b) $|\psi\rangle=|\uparrow\downarrow\rangle$; (c) $|\psi\rangle=|R\rangle\otimes|R\rangle$, where $|R\rangle$ denotes a random superposition of spin-up and spin-down states. Stars in (a–c): ground-state energy of the isolated two-spin system; crosses in (a–c): thermal energy of the isolated two-spin system at $\beta=5$; stars in (d–f): maximum entropy of the isolated two-spin system; crosses in (d–f): entropy of the isolated two-spin system at $\beta=5$.

As mentioned earlier, to establish whether the system has evolved to its thermal equilibrium state with a temperature that is close to the bath temperature, it is necessary to consider the expectation values of a complete set of system operators. Equivalently, we may also determine the effective Hamiltonian that describes the final state of the simulation run. From the data of the expectation values of the complete set of system operators $\{\mathbf{e}_i \mid i=0,\ldots,15\}$ at the final time t_{final} of a simulation, we can extract the effective Hamiltonian \widehat{H}_{S} from

the ansatz

$$\langle \Psi(t_{\text{final}})|\mathbf{e}_{i}|\Psi(t_{\text{final}})\rangle = \frac{\mathbf{Tr}\ e^{-\beta\widehat{H}_{S}}\mathbf{e}_{i}}{\mathbf{Tr}\ e^{-\beta\widehat{H}_{S}}}, \quad i = 0, \dots, 15. \quad (22)$$

This is most conveniently done by expanding $e^{-\beta \widehat{H}_S}$ in terms of $\{\mathbf{e}_i \mid i=0,\ldots,15\}$ and using the orthogonality of the \mathbf{e}_i 's. Then, $-\beta \widehat{H}_S$ follows by numerically computing the logarithm of $e^{-\beta \widehat{H}_S}$.

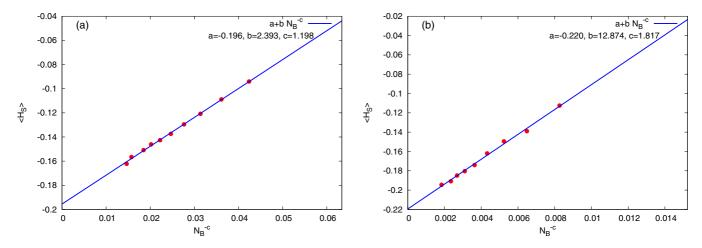


FIG. 3. Finite-size scaling of the system energy in the stationary state as a function of the number of bath spins as obtained from the solution of the TDSE with the initial state $|\uparrow\uparrow\rangle\otimes|\Phi(\beta=1)\rangle$. Solid lines represent the function $a+bN_{\rm B}^{-c}$ with a and b determined by the best fit of the data. The Hamiltonian of the system-bath interaction is given by Eq. (4), respectively. (a) Integrable spin-bath Hamiltonian Eq. (6) with $K_n^x=K_n^y=K_n^z=K=1/2$ and $h_{\rm B}^x=h_{\rm B}^z=0$, system-bath interaction $\lambda=1/2$, and $N_{\rm B}=14,16,18,20,22,24,28,32,34$; (b) spin-bath Hamiltonian Eq. (7) with all K's random in the interval [-1/2,+1/2], $h_{\rm B}^x=h_{\rm B}^z=0$, system-bath interaction $\lambda=1/2$, and $N_{\rm B}=14,16,18,20,22,24,28,32$.

If the final state $|\Psi(t_{\rm final})\rangle$ is a thermal random state we must have $\widehat{H}_{\rm S}\approx H_{\rm S}$. For instance, from the simulation run (with $N_{\rm B}=20$) of which some data is shown in Fig. 1(b), we find that $-\beta\widehat{H}_{\rm S}=-1.00\sigma_1^x\sigma_2^x-0.99\sigma_1^y\sigma_2^y-1.00\sigma_1^z\sigma_2^z+\mathcal{R}(0.006)$, where $\mathcal{R}(\epsilon)$ denotes the sum of all remaining system operators, their prefactors being smaller than ϵ . Thus, in this case, the final state is indeed very close to a thermal random state at $\beta=1$. In contrast, the simulation run (with $N_{\rm B}=32$) and initial state $|\uparrow\uparrow\rangle\otimes|\Phi(\beta=1)\rangle$ [data of the system energy is shown in Fig. 3(b)], yields $-\beta\widehat{H}_{\rm S}=-0.88\sigma_1^x\sigma_2^x-0.88\sigma_1^y\sigma_2^y-0.88\sigma_1^z\sigma_2^z+\mathcal{R}(0.001)$, indicating that the system is in thermal equilibrium at $\beta=0.88$ instead of $\beta=1$, in agreement with the observation that for this choice of initial state [see Fig. 3(b)].

E. Thermalization: Relation to earlier work

The numerical results presented above are, for all practical purposes, exact and provide additional insight into the question whether a (classical or quantum) system coupled to a heat bath thermalizes or not. In fact, there are only a very few rigorous results about the thermalization of a classical system in contact with a thermostat, i.e., interacting with a large bath. Bogolyubov proved that the density matrix of an ensemble of classical oscillators relaxes to the thermal equilibrium state under rather general conditions [51–54]. In Appendix B, we present some illustrative, numerically exact simulation results of a system consisting of one classical oscillator which interacts (harmonically) with a small bath of classical oscillators. We show that for a suitable choice of model parameters, an ensemble of such an integrable model indeed thermalizes but a single trajectory does not. Most remarkably, simulations have shown that the canonical distribution of a subsystem, containing several particles, of a closed classical system of a ring of coupled harmonic oscillators (integrable system) or magnetic moments (nonintegrable system) follows directly from the solution of the time-reversible Newtonian equation of motion in which the total energy is strictly conserved [55]. Regarding rigorous results for open quantum systems, the situation is not much brighter, even though to begin with, the quantum theoretical description is statistical in nature [4]. For one harmonic oscillator weakly interacting with a bath of oscillators, the closed-form equation of motion of the position and momentum of the system oscillator can be

used to prove analytically that the system energy relaxes to its thermal equilibrium value if the number of bath oscillators is taken to be infinite and a suitable choice of model parameters is made [4]. We do not know of a rigorous proof that also the density matrix of the system relaxes to the thermal equilibrium (Gibbs) state, as in the case of the classical system [52–54]. As discussed above, under certain conditions, our numerical results for a two-spin system coupled to a finite spin bath show that the two-spin system thermalizes.

In the past two decades, theoretical research on the thermalization process of quantum systems interacting with a bath has focused on the situation in which the whole system (S+B) is described by a single pure state. The so-called "canonical typicality" [46,47,56–58] states that the reduced density matrix of a system is canonical if the state of the whole system is one of the overwhelming majority of wave functions in the subspace corresponding to the energy interval encompassed by the microcanonical ensemble, namely a random state of the confined Hilbert space. Conceptually, canonical typicality is very similar to the random-state method [39,45,48–50,59–61] employed in this paper.

Recently, a testable theoretical result regarding the time scale of the relaxation process of closed quantum system has been obtained [62]. More specifically, a closed form expression for the relaxation process in terms of the function, $F(t) = D(|\phi(t)|^2 - 1/D)/(D-1)$ where $\phi(t)$ is the Fourier transform of the spectral density of the whole system was derived [62]. For special choices of the spectral density, this formula predicts a very short timescale of the relaxation process of the order of the Boltzmann time (h/k_BT) , in agreement with other results [63].

Although it is unlikely that the initial states, Hamiltonians, and observables that we consider in this paper satisfy the conditions to derive the testable theoretical result mentioned earlier [62], it may nevertheless be instructive to inquire whether there is a relation between F(t) and the relaxation time of certain operators. The most likely candidates for operators that show fast decay are the bath-operators:

$$B_{x} = -J_{n}^{x} \sigma_{n}^{x} - J_{m}^{x} \sigma_{m}^{x},$$

$$B_{y} = -J_{n}^{y} \sigma_{n}^{y} - J_{m}^{y} \sigma_{m}^{y},$$

$$B_{z} = -J_{n}^{z} \sigma_{n}^{z} - J_{m}^{z} \sigma_{m}^{z},$$

$$(23)$$

which define the coupling between the system and the bath; see Eq. (4). In Figs. 4(a) and 4(b) we present simulation

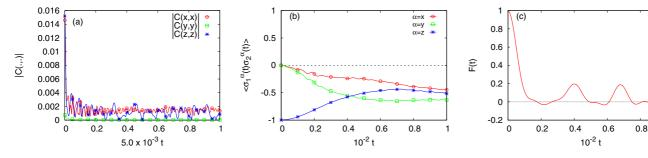


FIG. 4. (a) The absolute values of three of the nine bath-operator correlations Eq. (23) as obtained by solving the TDSE for a bath of $N_{\rm B}=20$ spins with the initial state $|\uparrow\downarrow\rangle\otimes|\Phi(\beta=5)\rangle$. The bath-operator correlations that have absolute values that are too small to be seen on the scale of the plot have been omitted. The Hamiltonian of the bath is given by Eq. (6) with K=1/2 and $h_{\rm B}^x=h_{\rm B}^z=0$; (b) corresponding two-spin averages; (c) F(t) as obtained from the 20 lowest eigenvalues of the bath Hamiltonian.

results for $C(\alpha,\beta) = \langle B_{\alpha}(t)B_{\beta}(0) \rangle$ for $\alpha,\beta = x,y,z$ and two-spin expectation values $\langle \sigma_1^{\alpha}(t)\sigma_2^{\alpha}(t) \rangle$ for $\alpha = x,y,z$ and F(t) as obtained from the 20 lowest eigenvalues of the bath Hamiltonian. Although the bath is prepared at fairly low temperature $(\beta = 5)$, the bath operator correlations decay very fast, significantly faster than the two-spin averages, while the decay of F(t) is, on these time scales, neither fast nor slow. Hence, not entirely unexpected, F(t) does not describe the relaxation of the bath-operators or two-spin correlations because the conditions required to describe the relaxation process in terms of F(t) may not apply in the case at hand.

F. Summary

Our simulation data show that due to the interaction with the spin bath, the system relaxes to a stationary state. For finite $N_{\rm B}$, this stationary state depends on the initial state of the system. If the difference between the initial system energy and the thermal energy of the isolated system is small, the system relaxes to its thermal state. Otherwise, this difference decreases as the number of spins in the bath $N_{\rm B}$ increases.

IV. QUANTUM MASTER EQUATION

From the analysis presented in Sec. III, it follows that for spin baths of moderate size, the system evolves to a stationary state, which, depending on the initial state of the system, is close to the thermal state of the isolated two-spin system. As explained in Sec. III E, the TDSE data show that the approach to equilibrium depends on the difference between the energy of the system in the initial state, the energy of the (isolated) system in the thermal state and how well the system can exchange energy with the bath. As the Markovian QMEQ is obtained by least-square fitting to the TDSE data (see later), the initial state dependence of the former is merely reflecting the initial state dependence of the original TDSE data and is not a feature the Markovian QMEQ itself.

In this section, we scrutinize how well a Markovian QMEQ of the two-spin system describes the exact time evolution of the two-spin system coupled to a spin bath.

In general, a Markovian QMEQ can be written as [4]

$$\frac{\partial \widetilde{\boldsymbol{\rho}}(t)}{\partial t} = \mathbf{A}\widetilde{\boldsymbol{\rho}}(t) + \mathbf{b},\tag{24}$$

where $\tilde{\rho}$ represents the expectation values of the operators \mathbf{e}_i , reshaped as a vector, and the matrix \mathbf{A} and vector \mathbf{b} do not depend on time. Specifically, for the problem at hand, $\tilde{\rho}(t) = (\tilde{\rho}_0(t), \dots, \tilde{\rho}_{15}(t))^T$ with $\tilde{\rho}_0(t) = 1$ for all t; see Eqs. (12) and (18). The formal solution of Eq. (24) for a finite time step τ reads

$$\widetilde{\boldsymbol{\rho}}(t+\tau) = e^{\tau \mathbf{A}} \widetilde{\boldsymbol{\rho}}(t) + \int_0^{\tau} e^{(\tau-u)\mathbf{A}} \mathbf{b} \ du = e^{\tau \mathbf{A}} \widetilde{\boldsymbol{\rho}}(t) + \mathbf{B}, \quad (25)$$

where

$$\mathbf{B} = \int_0^\tau e^{(\tau - u)\mathbf{A}} \mathbf{b} \ du, \tag{26}$$

does not depend on the time t.

As explained in Sec. III, solving the TDSE yields the data set $\Upsilon \equiv \{\rho_i(t) \mid i = 0, \dots, 15 ; t = 0, \tau, \dots, T = m\tau\}$. This data set can be used as input to a least-square procedure that

determines the matrix $e^{\tau \mathbf{A}}$ and vector \mathbf{B} by minimizing the root-mean-square error (RMSE) between the data of the set Υ and the data of the set $\widetilde{\Upsilon} \equiv \{\widetilde{\rho_i}(t) \mid i=0,\ldots,15 \ ; t=0,\tau,\ldots,T=m\tau\}$ obtained by solving Eq. (25). A detailed account of this procedure is given in Ref. [18] and will therefore not be repeated here. We quantify the difference of the reconstructed data, i.e., the solution of the "best" approximation in terms of the QMEQ, and the original data obtained by solving the TDSE by the RMSE:

RMSE(t) =
$$\sqrt{\frac{1}{15} \sum_{i=1}^{15} \left[\rho_i(t) - \tilde{\rho}_i(t)\right]^2}$$
. (27)

We also check if the approximate density matrix of the system, $\tilde{\rho}(t)$, is nonnegative definite.

In Fig. 5, we present some representative results of fitting the QMEQ Eq. (25) to the TDSE data. We only show one single-spin average ($\langle \Psi(t)|\sigma_1^z|\Psi(t)\rangle$) and one two-spin average ($\langle \Psi(t)|\sigma_1^x\sigma_2^x|\Psi(t)\rangle$), because the other averages show similar good agreement. For $\beta=1$ the QMEQ describes the TDSE data very well. For $\beta=5$ the agreement is excellent for the two-spin averages but, apparently, quantitatively, the QMEQ does not describe the decay of the single-spin averages very well. As in the case of one spin coupled to a spin bath, it overestimates the relaxation time [18]. The overall, excellent agreement is characteristic for the many data sets that we have analysed. Therefore, we do not present additional figures.

The accuracy of the Markovian QMEQ is not the same over the whole time interval, see Figs. 5(c) and 5(f) but is, as a compact description of the TDSE data, quite good. It is accurate for short times and becomes more accurate for long times (when the system has relaxed). In general, the accuracy increase as β decreases. In Fig. 5, the difference between the TDSE data and those of the fitted Markovian master equation only becomes "visible" in the plots at low temperature ($\beta = 5$), as can be expected from the magnitude of the RMSE errors [see Figs. 5(c) and 5(f)]. This is primarily due to the decay of bath correlations becoming slower as the temperature decreases. The difference between TDSE and QMEQ data in Fig. 5(d) is also present in the case that the system consists on only one spin [18]. The two-spin averages for y and z components are very close to those of the x components. At low temperature (β =5), the two-spin average is larger (in absolute value) than what can be expected on the basis of a classical spin model. Because of the nonzero temperature, the system state is not exactly a singlet but the simulation shows how the system-spins, which initially are in the up-down state, become entangled with each other and are, trivially, entangled with the bath spin (see Ref. [33] for a simulation study of entanglement generation in spin systems).

Although from Fig. 5 the agreement between the "exact" TDSE solution for the whole system and the "fitted" QMEQ for the two-spin system looks very good, a more detailed analysis reveals that occasionally, the reduced density matrix obtained by iterating Eq. (25) has one negative eigenvalue. For the data shown in Figs. 5(a)-5(c) this happens at t=0.6 where one eigenvalue of the reduced density matrix is equal to -0.00046 and the three others are positive. For the data shown in Figs. 5(d)-5(f) this happens 12 times in the interval

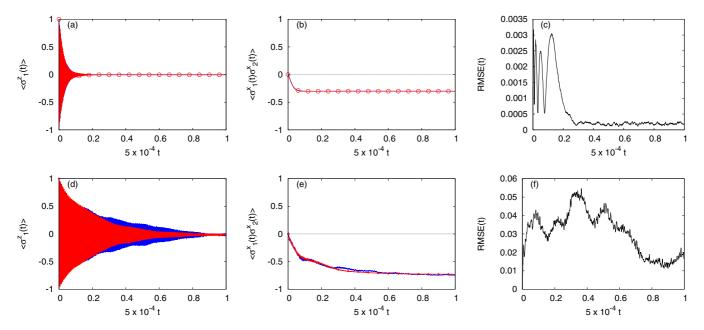


FIG. 5. A single-spin average (a, d) and a two-spin correlation (b, e) as obtained by solving the TDSE (solid lines) and the QMEQ (circles) with $e^{\tau A}$ and **B** obtained by least-square fitting to the TDSE data. The other 13 expectation values show similar agreement and are therefore not shown. Also shown is the RMSE error (c, f) defined by Eq. (27). The system Hamiltonian is given by Eq. (2) with $J_S = 1/4$ (antiferromagnetic Heisenberg model). The Hamiltonian of the system-bath interaction and spin bath are given by Eqs. (4) and (6), respectively. The number of bath spins is $N_B = 28$, K = 1, $h_B^x = h_B^z = 1/4$. The system-bath interaction strength is $\lambda = 0.25$. The initial state is $|\uparrow\downarrow\rangle\otimes|\Phi(\beta)\rangle$. (a, b, c) $\beta = 1$; (d, e, f) $\beta = 5$.

[0.6, 11.4], the smallest eigenvalues being larger than -0.003, while the other three eigenvalues are positive. In the course of the project, many data sets (not shown) for different $N_{\rm B}$, and model parameters have been generated. Some of these data sets yield a fitted QMEQ with a density matrix that has one small negative eigenvalue for a few particular times t. We have not been able to detect any systematics in when and why such small negative eigenvalues occur.

The fact that Markovian QMEQs may lead to density matrices that are not always nonnegative definite is well-known [64,65]. In particular, when the characteristic time scale of the system is comparable to that of the thermal bath, the effect of the finite correlation time of the thermal bath may become important. Then, the Markovian approximation used to derive the QMEQ may no longer be adequate and it becomes necessary to account for non-Markovian aspects and treat the initial condition correctly [4–13,66]. One exception is the Lindblad QMEQ, which is also of the form of Eq. (24) and therefore Markovian [4,14]. By construction the Lindblad QMEQ preserves positivity (a nonnegative definite density matrix) during the time evolution [14].

In contrast to the common procedure of deriving a Markovian QMEQ, the least-square procedure used to extract the matrix $e^{\tau A}$ and vector **B** from the TDSE data does not rely on perturbation theory: it simply finds the QMEQ Eq. (25) that fits the TDSE data best (in the least-square sense). There is no *a priori* reason why this procedure should yield a nonnegative definite density matrix, but apparently, with some rare exceptions, it does. However, in all these rare exceptions the violation of nonnegative definiteness is rather small. A simple explanation for these artifacts is given in Sec. IV B.

A. Relation to Markovian quantum master equations

It is now of interest to relate the Markovian description Eq. (25) to the standard theory of the Markovian QMEQ [4]. In the following, we closely follow Ref. [4] (Chap. 3).

In this paper, we only consider initial states of the whole system that can be represented as $\rho(0) = \rho_S(0) \otimes \rho_B(0)$, implying that initially, the system and bath degrees of freedom are uncorrelated [4]. In different words, we assume that the initial state is not entangled. Although there is no *a priori* reason why the state of the whole system should be a product state $\rho(0) = \rho_S(0) \otimes \rho_B(0)$, it is a common starting point for discussing (non)-Markovian QMEQ's [4], and therefore we have adopted this common starting point too. Furthermore, it is well-known that if the system and bath spins interact, as a result of the unitary time evolution of the whole system, the system and the bath become entangled, which, expressed in symbols, means that we have $\rho(t) \neq \rho_S(t) \otimes \rho_B(t)$ for t > 0.

Hence, the 4×4 density matrix $\rho_{\rm S}(\tau)$ can be written as [4]

$$\rho_{S}(\tau) = V(\tau)\rho_{S}(0) = \mathbf{Tr}_{B}e^{-i\tau H} \rho_{S}(0) \otimes \rho_{B}(0) e^{+i\tau H},$$
 (28)

where $\rho_B(0)$ is the density matrix of the bath at time t = 0, not necessarily the thermal equilibrium state. Writing $\rho_B(0)$ in terms of its (nonnegative) eigenvalues μ_i and eigenvectors $|\varphi_i\rangle$, we have [4]

$$\rho_{S}(\tau) = V(\tau)\rho_{S}(0) = \sum_{i,j=1}^{D_{B}} \mathbf{W}_{i,j}(\tau)\rho_{S}(0)\mathbf{W}_{i,j}^{\dagger}(\tau), \qquad (29)$$

where the $(D_{\mathbf{B}})^2$, 4×4 matrices $\mathbf{W}_{i,j}(\tau)$ are given by

$$\mathbf{W}_{i,j}(\tau) = \sqrt{\mu_j} \langle \varphi_i | e^{-i\tau H} | \varphi_j \rangle = \frac{1}{4} \sum_{k=0}^{15} \mathbf{e}_k [\mathbf{Tr}_{\mathbf{B}} \mathbf{e}_k \mathbf{W}_{i,j}(\tau)].$$
(30)

The last equality in Eq. (30) follows from writing the 4×4 matrix $\mathbf{W}_{i,j}(\tau)$ in terms of the basis vectors $\{\mathbf{e}_0,\ldots,\mathbf{e}_{15}\}$ introduced in Sec. III A. Combining Eqs. (29) and (30), we have

$$\rho_{S}(\tau) = V(\tau)\rho_{S}(0) = \sum_{k,l=0}^{15} c_{k,l}(\tau) \mathbf{e}_{k} \rho_{S}(0) \mathbf{e}_{l}, \quad (31)$$

where the matrix $c(\tau)$ with elements,

$$\mathbf{c}_{k,l}(\tau) = \frac{1}{16} \sum_{i,j=1}^{D_{\mathbf{B}}} [\mathbf{Tr}_{\mathbf{B}} \mathbf{e}_k \mathbf{W}_{i,j}(\tau)] [\mathbf{Tr}_{\mathbf{B}} \mathbf{e}_l \mathbf{W}_{i,j}(\tau)]^{\dagger}, \quad (32)$$

is Hermitian and nonnegative [4]. Using the expansion $\rho_S(\tau) = 4^{-1} \sum_{i=0}^{15} \rho_i(\tau) \mathbf{e}_i$, see Eq. (12), and $\mathbf{Tr}_S \mathbf{e}_k \ \mathbf{e}_l = 4\delta_{k,l}$, we obtain

$$\rho_k(\tau) = \frac{1}{4} \sum_{i,j,l=0}^{15} \mathbf{c}_{i,j}(\tau) \rho_l(0) \mathbf{Tr}_{\mathbf{S}} \mathbf{e}_k \mathbf{e}_i \mathbf{e}_l \mathbf{e}_j = \sum_{i,j=0}^{15} \mathbf{M}_{k,l}(\tau) \rho_l(0),$$
(33)

where

$$\mathbf{M}_{k,l}(\tau) = \frac{1}{4} \sum_{i,j=0}^{15} c_{i,j}(\tau) \mathbf{Tr}_{\mathbf{S}} \mathbf{e}_k \mathbf{e}_i \mathbf{e}_l \mathbf{e}_j \equiv \sum_{i,j=0}^{15} \mathbf{X}_{k,l;i,j} c_{i,j}(\tau),$$

$$X_{k,l;i,j} = \frac{1}{4} \mathbf{Tr}_{S} \mathbf{e}_{k} \mathbf{e}_{i} \mathbf{e}_{l} \mathbf{e}_{j}. \tag{34}$$

Regarding the pairs (i,j) and (k,l) as single indices, Eq. (34) takes the form of a linear set of equations. From the numerical calculation of the matrix elements $X_{k,l;i,j}$, it follows that the matrix X is invertible. The matrix X relates the elements of the 4×4 density matrix $\rho_S(\tau)$ in representation Eq. (31) to the expectation values $\rho_k(\tau) = \mathbf{Tr}_S \rho_S(\tau) \, \mathbf{e}_k$ for $k = 0, \dots, 15$ and vice versa

The formal relations Eq. (28)–(34) hold for any value of τ . In particular, we have $\rho_S(t) = V(t)\rho_S(0)$ and $\rho_S(t+\tau) = V(t+\tau)\rho_S(0)$. The assumption of Markovian behavior is often

formalized by requiring that $V(t + \tau) = V(\tau)V(t)$ for $t, \tau \ge 0$, i.e., V(t) satisfies the semigroup property [4]. Then, we have $\rho_{\rm S}(t+\tau) = V(\tau)\rho_{\rm S}(t)$ and Eq. (33) generalizes to

$$\rho_k(t+\tau) = \sum_{i,j=0}^{15} \mathbf{M}_{k,l}(\tau)\rho_l(t).$$
 (35)

Now, we are in the position to relate the matrix $e^{\tau A}$ and vector **B** that we obtain from least-square fitting to the TDSE data to the matrix $M(\tau)$. To this end, we rewrite Eq. (25) as

$$\begin{pmatrix}
\widetilde{\rho}_{0}(t+\tau) \\
\widetilde{\rho}_{1}(t+\tau) \\
\vdots \\
\widetilde{\rho}_{15}(t+\tau)
\end{pmatrix}$$

$$= \begin{pmatrix}
1 & 0 & \dots & 0 \\
B_{1} & (e^{\tau \mathbf{A}})_{1,1} & \dots & (e^{\tau \mathbf{A}})_{1,15} \\
\vdots \\
B_{15} & (e^{\tau \mathbf{A}})_{15,1} & \dots & (e^{\tau \mathbf{A}})_{15,15}
\end{pmatrix}
\begin{pmatrix}
\widetilde{\rho}_{0}(t) \\
\widetilde{\rho}_{1}(t) \\
\vdots \\
\widetilde{\rho}_{15}(t)
\end{pmatrix}$$

$$\equiv \widetilde{\mathbf{M}}(\tau) \begin{pmatrix}
\widetilde{\rho}_{0}(t) \\
\widetilde{\rho}_{1}(t) \\
\vdots \\
\widetilde{\rho}_{15}(t)
\end{pmatrix}, \tag{36}$$

where we used the fact that $\widetilde{\rho}_0(t) = 1$ for all t. Assuming that $\rho_k(t) = \widetilde{\rho}_k(t)$ for $k = 0, \dots, 15$ and for all $t \geqslant 0$ it follows from Eqs. (35) and (36) by inspection that $\mathbf{M}(\tau) = \widetilde{\mathbf{M}}(\tau)$.

From our simulation results, it is an empirical fact that Eq. (36), which clearly is of the Markovian type, describes the TDSE data of the two-spin system rather well. On the other hand, the exact relations Eqs. (28)–(34) and the assumption that V(t) satisfies the semigroup property also leads to a Markovian QMEQ [4]. Therefore it is of interest to inquire to what extent the theoretical arguments that lead to Eq. (35) support our empirical findings.

We address this question by considering a representative example. In Fig. 6, we present simulation results of some system-spin averages, as obtained from a simulation of 34 spins with a spin-glass bath of $N_B = 32$ spins. From Fig. 6, it is clear that the QMEQ Eq. (36), with $e^{\tau A}$ and **B** obtained by least-square fitting to the TDSE data, describes the TDSE data very well. In this cases (as in many others), the density

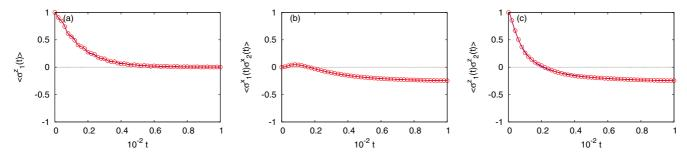


FIG. 6. A single-spin average (a) and two-spin correlations (b, c) as obtained by solving the TDSE (solid lines) and the QMEQ (circles) with $e^{\tau A}$ and **B** obtained by least-square fitting to the TDSE data. The other expectation values show similar agreement and are therefore not shown. The system Hamiltonian is given by Eq. (2) with $J_S = 1/4$ (antiferromagnetic Heisenberg model). The Hamiltonian of the system-bath interaction and spin bath are given by Eq. (4) and the spin-glass model Eq. (7), respectively. The number of bath spins is $N_B = 32$, K = 1/2, and $h_B^x = h_B^z = 0$. The system-bath interaction strength is $\lambda = 0.5$. The initial state is $|\uparrow \uparrow \rangle \otimes |\Phi(\beta = 1)\rangle$.

matrix reconstructed from the data $(\widetilde{\rho}_0(t), \dots, \widetilde{\rho}_{15}(t))$ obtained by iterating Eq. (36) is nonnegative definite, for all t multiples of τ . However, if we compute $c(\tau) = X^{-1}M(\tau)$, we find that the matrix c is Hermitian but has eigenvalues in the interval [-1.0771, 1.4809], in conflict with the theoretical treatment in which the Hermitian matrix c is non-negative definite by construction [see Eq. (32)]. This is the case for all the data that we have analyzed. Recall that the matrix c given by Eq. (32) being nonnegative definite is a direct consequence of the assumption that at t = 0 the density matrix of the whole system is a product state of the system and bath density matrices. However, in the case at hand, the matrix c is obtained from the matrix M which in turn is determined by least-square fitting to the TDSE data of the whole time interval and hence there is no theoretical argument that supports the hypothesis that in this case the matrix c should be nonnegative definite, and indeed it is not. The coefficients that enter the Lindblad QMEQ are related to $\lim_{\tau \to 0} c(\tau)/\tau$ [4]. As the matrix c is found to be non-negative definite, we cannot extract a Lindblad QMEQ from the TDSE data. This suggests that our empirical finding that the Markovian QMEQ Eq. (36) describes the TDSE data of the two-spin system rather well does not find an explanation in the standard theory of open quantum systems.

B. Discussion

Our findings presented in this section can be summarized as follows.

- (1) The reduced density matrix that we obtain from the solution of the TDSE is strictly nonnegative (trivial).
- (2) The Markovian QMEQ that we extract from the TDSE data through the least square fitting gives a very good, quantitative description of these data (see, e.g., data presented).
- (3) This Markovian QMEQ cannot be cast in the Lindblad form (Sec. IV A)
- (4) As a result of (3), there is no guarantee that Markovian QMEQ referred to in (2) preserves positivity.
- (5) Our numerical results show that in very rare cases, the Markovian QMEQ referred to in (2) yields a density matrix that has (small) negative eigenvalues, as might be expected on the basis of (4).
- (6) One possible way out of problem (5) might be to perform a least-square fit with the additional constraint that the reduced density matrix is nonnegative, but we have not yet found a way to do this.

V. SUMMARY

Data obtained by the solution of the time-dependent Schrödinger equation of a system of two spin-1/2 particles interacting with a bath of up to 34 spin-1/2 particles has been used to (i) study the relaxation and thermalization of the two-spin system and (ii) make a quantitative assessment of the Markovian quantum master equation description of the two-spin system dynamics. It was found that the two-spin system relaxes to a stationary state and that under certain conditions, the two-spin system thermalizes. We also studied the effect of the finite size of the bath on the thermalization process.

We demonstrated that a least-square fit of a Markovian quantum master equation to the time-dependent Schrödinger equation data of the reduced density matrix, yields a very good description of the true Schrödinger dynamics of the two-spin system, even though this Markovian quantum master equation seems mathematically incompatible with the Lindblad equation. The resolution of this apparent conflict is left for future research.

ACKNOWLEDGMENTS

The authors gratefully acknowledge the computing time granted by the JARA-HPC Vergabegremium and provided on the JARA-HPC Partition part of the supercomputer JUQUEEN [67] at Forschungszentrum Jülich. The work of M.I.K. is supported by European Research Council (ERC) Advanced Grant No. 338957 FEMTO/NANO.

APPENDIX A: ESTIMATE OF THE FLUCTUATIONS

A simple method to estimate the statistical errors on the averages obtained from the random thermal state is to make use of the multivariate Taylor expansion for the average

$$E\left[\frac{x}{y}\right] \approx \frac{E[x]}{E[y]} - \frac{\text{Cov}[x,y]}{E^2[y]} + \frac{E[x]\text{Var}[y]}{E^3[y]}, \quad (A1)$$

where Cov[x,y] = E[xy] - E[x]E[y] and use the corresponding approximation for the variance

$$\operatorname{Var}\left[\frac{x}{y}\right] \approx \frac{\operatorname{Var}[x]}{E^{2}[y]} - 2\frac{E[x]\operatorname{Cov}[x,y]}{E^{3}[y]} + \frac{E^{2}[x]\operatorname{Var}[y]}{E^{4}[y]}.$$
(A2)

As explained in Sec. III C, the first step in the construction of a random thermal state is to generate a Gaussian random-state $|\Phi\rangle = \sum_{n=1}^{D} \xi_n |n\rangle$, where the ξ_n 's are complex-valued Gaussian random variables and the set $\{|n\rangle\}$ can be any complete set of orthonormal states for the Hilbert space of dimension D (in our case, the states $|\uparrow \dots \uparrow\rangle, \dots, |\downarrow \dots \downarrow\rangle$). We denote the expectation with respect to the multivariate Gaussian probability distribution $P(\xi_1, \dots, \xi_D)$ of the ξ 's by E[.]. We have

$$P(\xi_{1},...,\xi_{D}) = \prod_{a=1}^{D} \left[\frac{1}{2\pi\sigma^{2}} e^{-|\xi_{a}|^{2}/2\sigma^{2}} \right] d(\operatorname{Re}\,\xi_{a}) \, d(\operatorname{Im}\,\xi_{a}),$$

$$E[\xi_{a}^{*}] = E[\xi_{a}] = E[\xi_{a}\xi_{b}] = E[\xi_{a}^{*}\xi_{b}^{*}],$$

$$E[\xi_{a}^{*}\xi_{p}] = 2\sigma^{2}\delta_{a,p},$$

$$E[\xi_{a}^{*}\xi_{b}\xi_{a}\xi_{b}] = E[\xi_{a}^{*}\xi_{p}]E[\xi_{b}^{*}\xi_{a}] + E[\xi_{n}^{*}\xi_{a}]E[\xi_{m}^{*}\xi_{p}] = 4\sigma^{4}(\delta_{a,p}\delta_{b,q} + \delta_{a,q}\delta_{b,p}).$$
(A3)

For the application of interest, we may, without loss of generality, simplify the writing by choosing $\sigma = 1/\sqrt{2}$; hence, we will do so in the following.

Making use of the properties Eq. (A3) of Gaussian random variables, it readily follows that for any matrix X we have

$$E[\langle \Phi | X | \Phi \rangle] = \sum_{a,p=1}^{D} E[\xi_a^* \xi_p] \langle a | X | p \rangle = \sum_a^D E[\xi_a^* \xi_a] \langle a | X | a \rangle = \sum_a^D E[\xi_a^* \xi_a] \langle a | X | a \rangle = \mathbf{Tr} \ X, \tag{A4}$$

and because $\langle \Phi | X | \Phi \rangle = \langle \Phi | X^{\dagger} | \Phi \rangle^*$, the corresponding variance is given by

$$\operatorname{Var}(\langle \Phi | X | \Phi \rangle) = E[|\langle \Phi | X | \Phi \rangle|^{2}] - |E[\langle \Phi | X | \Phi \rangle]|^{2}$$

$$= \sum_{a,p,b,q=1}^{D} E[\xi_{a}^{*} \xi_{p} \xi_{b} \xi_{q}^{*}] \langle a | X | p \rangle \langle b | X | q \rangle^{*} - |\mathbf{Tr} X|^{2}$$

$$= \sum_{a,b=1}^{D} (\langle a | X | a \rangle \langle b | X | b \rangle^{*} + \langle a | X | b \rangle \langle a | X | b \rangle^{*}) - |\mathbf{Tr} X|^{2}$$

$$= \mathbf{Tr} X X^{\dagger}. \tag{A5}$$

In the case at hand, we use Eqs. (A1)–(A5) as follows. We set $Z = e^{-\beta H}$ and $X = e^{-\beta H/2}Ye^{-\beta H/2}$ with $H = H^{\dagger}$ and $Y = Y^{\dagger}$. From Eq. (A5) it follows that $\text{Var}[\langle \Phi | Z | \Phi \rangle] = \text{Tr } Z^2$. Furthermore, we have

$$E[\langle \Phi | X | \Phi \rangle \langle \Phi | Z | \Phi \rangle] = \sum_{a,p,b,q=1}^{D} E[\xi_a^* \xi_p \xi_b^* \xi_q] \langle a | X | p \rangle \langle b | Z | q \rangle = (\mathbf{Tr} \ X)(\mathbf{Tr} \ Z) + \mathbf{Tr} \ XZ$$

$$= (\mathbf{Tr} \ ZY)(\mathbf{Tr} \ Z) + \mathbf{Tr} \ e^{-2\beta H} Y = (\mathbf{Tr} \ ZY)(\mathbf{Tr} \ Z) + \mathbf{Tr} \ Z^2 Y, \tag{A6}$$

from which it follows that $\text{Cov}[\langle \Phi | X | \Phi \rangle, \langle \Phi | Z | \Phi \rangle] = \text{Tr } Z^2 Y$. Collecting all contributions, we find

$$E\left[\frac{\langle \Phi | X | \Phi \rangle}{\langle \Phi | Z | \Phi \rangle}\right] \approx \frac{\operatorname{Tr} ZY}{\operatorname{Tr} Z} - \frac{\operatorname{Tr} Z^{2}Y}{(\operatorname{Tr} Z)^{2}} + \frac{\operatorname{Tr} ZY}{\operatorname{Tr} Z} \frac{\operatorname{Tr} Z^{2}}{(\operatorname{Tr} Z)^{2}}$$

$$= \langle Y \rangle + \frac{\operatorname{Tr} Z^{2}}{(\operatorname{Tr} Z)^{2}} \left\{ \frac{\operatorname{Tr} ZY}{\operatorname{Tr} Z} - \frac{\operatorname{Tr} Z^{2}Y}{\operatorname{Tr} Z^{2}} \right\}, \tag{A7}$$

and

$$\operatorname{Var}\left[\frac{\langle \Phi | X | \Phi \rangle}{\langle \Phi | Z | \Phi \rangle}\right] \approx \frac{\operatorname{Tr}(ZY)^{2}}{(\operatorname{Tr}Z)^{2}} - 2\frac{\operatorname{Tr}ZY}{\operatorname{Tr}Z}\frac{\operatorname{Tr}Z^{2}Y}{(\operatorname{Tr}Z)^{2}} + \left(\frac{\operatorname{Tr}ZY}{\operatorname{Tr}Z}\right)^{2}\frac{\operatorname{Tr}Z^{2}}{(\operatorname{Tr}Z)^{2}}$$

$$= \frac{\operatorname{Tr}Z^{2}}{(\operatorname{Tr}Z)^{2}} \left\{ \frac{\operatorname{Tr}(ZY)^{2}}{\operatorname{Tr}Z^{2}} - 2\frac{\operatorname{Tr}ZY}{\operatorname{Tr}Z}\frac{\operatorname{Tr}Z^{2}Y}{\operatorname{Tr}Z^{2}} + \left(\frac{\operatorname{Tr}ZY}{\operatorname{Tr}Z}\right)^{2} \right\}. \tag{A8}$$

Using the definition $F(\beta) = -(1/\beta) \text{Tr } Z$ of the free energy of the whole system (described by H), we may write

$$\frac{\text{Tr } Z^2}{(\text{Tr } Z)^2} = e^{-2\beta[F(2\beta) - F(\beta)]},$$
 (A9)

and it is easy to show that

$$\left| \frac{\mathbf{Tr} \ ZY}{\mathbf{Tr} \ Z} - \frac{\mathbf{Tr} \ Z^2Y}{\mathbf{Tr} \ Z^2} \right| \leqslant 2\|Y\|, \tag{A10}$$

$$\left| \frac{\mathbf{Tr} \ (ZY)^2}{\mathbf{Tr} \ Z^2} - 2 \frac{\mathbf{Tr} \ ZY}{\mathbf{Tr} \ Z} \frac{\mathbf{Tr} \ Z^2Y}{\mathbf{Tr} \ Z^2} + \left(\frac{\mathbf{Tr} \ ZY}{\mathbf{Tr} \ Z} \right)^2 \right| \leqslant 4\|Y\|^2,$$

where ||Y|| denotes the largest (in absolute value) eigenvalue of Y.

For finite values of β , $F(2\beta) - F(\beta) = \mathcal{O}(N)$ where $N = \log_2 D$ denotes the number of spins of the whole system. Therefore, for finite values of β , the correction term in Eq. (A7)

and the variance Eq. (A8) vanish exponentially with the number of spins. In particular, in the limit of infinite temperatures we have $\lim_{\beta\to 0} {\bf Tr} \ Z^2/({\bf Tr} \ Z)^2 = 1/D$.

In the zero temperature limit, it is expedient to write Eqs. (A7) and (A8) in terms of the eigenvalues $E_0 < E_1 \leqslant \cdots$ of H. We have $\operatorname{Tr} Z = e^{-\beta E_0}[1 + e^{-\beta(E_1 - E_0)} + \cdots]$ and find

$$\lim_{\beta \to \infty} \frac{\mathbf{Tr} \ Z^2}{(\mathbf{Tr} \ Z)^2} = 1,$$

$$\lim_{\beta \to \infty} \left\{ \frac{\mathbf{Tr} \ ZY}{\mathbf{Tr} \ Z} - \frac{\mathbf{Tr} \ Z^2Y}{\mathbf{Tr} \ Z^2} \right\} = 0,$$

$$\lim_{\beta \to \infty} \left\{ \frac{\mathbf{Tr} \ (ZY)^2}{\mathbf{Tr} \ Z^2} - 2 \frac{\mathbf{Tr} \ ZY}{\mathbf{Tr} \ Z} \frac{\mathbf{Tr} \ Z^2Y}{\mathbf{Tr} \ Z^2} + \left(\frac{\mathbf{Tr} \ ZY}{\mathbf{Tr} \ Z} \right)^2 \right\} = 0,$$
(A12)

showing that in this limit, the random thermal state approach yields the exact average $\langle Y \rangle$.

(A11)

APPENDIX B: HARMONIC OSCILLATORS

In this section, we present some simulation results of Bogolyubov's model of a collection of classical oscillators [52–54]. The Hamiltonian of this model takes the generic form of Eq. (1) with each term being defined by

$$H_{\rm S} = \frac{p^2}{2m} + \frac{1}{2}m\omega^2 q^2,$$
 (B1)

$$H_{\rm B} = \sum_{n=1}^{N_{\rm B}} \left(\frac{p_n^2}{2m_n} + \frac{1}{2} m_n \omega_n^2 q_n^2 \right), \tag{B2}$$

$$\lambda H_{\rm SB} = \lambda \sum_{n=1}^{N_{\rm B}} \alpha_n q_n q, \tag{B3}$$

where m, p, q, ω and m_n , p_n , q_n , ω_n are masses, momenta, coordinates, and frequencies of the oscillator in the system and bath, respectively. The α_n 's represent the system-bath coupling constants and λ sets the scale of the latter. For simplicity, we take $m = m_n = 1$.

Bogolyubov proved that the density matrix $\rho_S(t,q,p)$ of the system approaches the canonical distribution if the following two conditions are satisfied: (i) the thermal state of the bath of oscillators is described by the canonical distribution,

$$\rho_B = e^{-\beta H_B} / Z_B, \tag{B4}$$

where β is the inverse temperature and Z_B is the partition function of the bath, and (ii) in the limit $N \to \infty$, the relation

$$\sum \frac{\alpha_n^2}{\omega_n^2} \to \int d\omega J(\omega), \tag{B5}$$

holds. Bogolyubov's original result only concerns the asymptotic $t \to \infty$ behavior of the ensemble- and time-averaged trajectories of the system. To the best of our knowledge, Bogolyubov's result is the only rigorous result about the thermalization of a classical system interacting with a thermostat. Therefore, in the light of the finite quantum spin systems studied in this paper, it is of interest to investigate finite-size effects for the classical model Eqs. (B1)–(B3) by simulation.

The simulation is most conveniently carried out by numerical diagonalization of the sum of the quadratic forms Eqs. (B1)–(B3) and yields results which are, for all practical purposes, exact. Writing $P = (p, p_1, p_2, ..., p_N)$ and $Q = (q, q_1, q_2, ..., q_N)$, the Hamiltonian reads

$$H = \frac{1}{2} P^T P + \frac{1}{2} Q^T M Q,$$
 (B6)

where the matrix M is given by

$$M = \begin{pmatrix} \omega^{2} & \lambda \alpha_{1}/2 & \lambda \alpha_{2}/2 & \dots & \lambda \alpha_{N}/2 \\ \lambda \alpha_{1}/2 & \omega_{1}^{2} & 0 & \dots & 0 \\ \lambda \alpha_{2}/2 & 0 & \omega_{2}^{2} & \dots & 0 \\ \vdots & \vdots & \vdots & \ddots & \vdots \\ \lambda \alpha_{N}/2 & 0 & 0 & \dots & \omega_{N}^{2} \end{pmatrix}.$$
(B7)

The determinant of the matrix M is easily found to be $\det(M) = \omega_1^2 \omega_2^2 \dots \omega_N^2 (\omega^2 - \lambda^2 \sum_{n=1}^{N_{\rm B}} \alpha_n^2 / 4\omega_n^2)$. For the whole system to be stable, the matrix M should be positive-definite, implying that the value of the global coupling λ

should satisfy $\lambda^2 < 4\omega^2/\sum_{n=1}^{N_{\rm B}}\alpha_n^2/\omega_n^2$. By diagonalizing the matrix $M=UDU^+$ and setting $P'=U^+P$ and $Q'=U^+Q$, the Hamiltonian changes into $H=(P'^TP'+Q'^TDQ')/2$, i.e., a set of independent harmonic oscillators for which a closed-form analytical solution is known. The solution in terms of the original coordinates is obtained by application of the transformation P=UP' and Q=UQ'.

For finite systems, the above condition (ii) is not easy to fulfill and, therefore, it is important to make a judicious choice of the model parameters. Inspired by suggestions made in Ref. [54], we choose $\omega=1$, $\alpha_n=1$, and $\omega_n^2=a+[b(n-1)]^2$ with a=0.5 and b=0.01. With this particular choice of the parameters, a bath of $N_{\rm B}=511$ oscillators was found to be large enough to mimic the infinite thermostat. Note that as $N_{\rm B}\to\infty$, it is necessary to let $b\to 0$ to have a well-defined thermodynamic limit. In the simulation, the initial state (the values of q_n and p_n) of the bath are chosen randomly from the canonical distribution with $\beta=1$ [see condition (i)]. The initial state of the system is chosen to be $q=p=\sqrt{T_{\rm S}}$, where $T_{\rm S}$ plays the roles of a fictitious temperature of the isolated system.

First, we consider a single realization of the initial state and let this state evolve in time. The quantity of interest is the system energy $E_S = (p^2 + q^2)/2$. If the system thermalizes in the course of following a single trajectory, then the time-averaged system energy E_S should be approximately equal to the total energy per particle. In Fig. 7, we present the time evolution of the system energy E_S for one particular trajectory up to $t = 10^6$. The total energy per particle is about E = 0.98. The time average of the system energy E_S is about $E_S = 0.54$. Therefore, it is clear from the simulation results that in Bogolyubov's model, one trajectory is not enough for the system to thermalize, in strong contrast with models of coupled harmonic oscillators (integrable system) or magnetic moments (nonintegrable system) in which the system, defined as a part of the whole system, thermalizes for one single trajectory [55].

Next, we investigate the properties of an ensemble of many trajectories, obtained by starting from many different

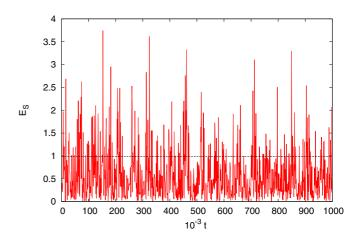


FIG. 7. The time evolution of the system energy E_S with the model parameters a=0.5, b=0.01, and $\lambda=0.01$. The number of bath oscillators is $N_{\rm B}=511$. The initial state of the system is $T_S=0$. The initial state of the bath is drawn randomly from the canonical distribution with $\beta=1$. The straight line denotes the energy per oscillator of the total system.

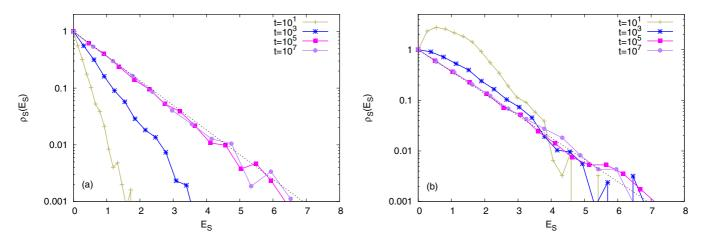


FIG. 8. The histogram $\rho_S(E_S)$ at different times and two different initial states of the system, $T_S = 0$ (a) and $T_S = 1.1$ (b). The model parameters are the same as in Fig. 7. The histogram represents an ensemble of 10^4 random realizations of initial thermal states of the bath at $\beta = 1$. The straight line denotes the expected distribution $\exp(-\beta E_S)$ with $\beta = 1$.

initial states. As mentioned earlier, the initial state of the bath degrees of freedom are drawn randomly from the canonical distribution. Now the quantity of interest is the distribution of the system energy E_S at specific times. We build a histogram $\rho_S(E_S)$ by recording, at specific times, the number of trajectories with system energies in the range $[E_S, E_S + \Delta E_S]$. Several representative results of $\rho_S(E_S)$ are presented in Fig. 8. This figure shows results obtained from simulations with two different initial states of the system as a function of time t and clearly demonstrates that by taking the ensemble average, the system thermalizes at long times; i.e., $\rho_S(E_S) \to e^{-E_S}$ as $t \to \infty$.

Summarizing: for the mentioned special choice of the model parameters, we have verified Bogolyubov's result by numerical simulations. By taking ensemble averages and for sufficiently long times, the system is described by the canonical distribution. We also show that the ensemble averaging is necessary to recover Bogolyubov's result, very much unlike in our previous study on the coupled harmonic oscillators and magnetic moments [55]. We have tried out quite a few other choices of the model parameters (data not shown) but we rarely observed nice thermalization of the system, at least not with the number of bath oscillators for which exact diagonalization is possible.

- [1] A. Redfield, On the theory of relaxation processes, IBM J. Res. Dev. 1, 19 (1957).
- [2] S. Nakajima, On quantum theory of transport phenomena, Prog. Theor. Phys. 20, 948 (1958).
- [3] R. Zwanzig, Ensemble method in the theory of irreversibility, J. Chem. Phys. **33**, 1338 (1960).
- [4] H.-P. Breuer and F. Petruccione, *The Theory of Open Quantum Systems* (Oxford University Press, Oxford, 2002).
- [5] M. Sassetti and U. Weiss, Correlation functions for dissipative two-state systems: Effects of the initial preparation, Phys. Rev. A 41, 5383 (1990).
- [6] U. Weiss, Quantum Dissipative Systems, 2nd ed. (World Scientific, Singapore, 1999).
- [7] Y. Tanimura, Stochastic Liouville, Langevin, Fokker-Planck, and master equation approaches to quantum dissipative systems, J. Phys. Soc. Jpn. 75, 082001 (2006).
- [8] H.-P. Breuer, J. Gemmer, and M. Michel, Non-Markovian quantum dynamics: Correlated projection superoperators and Hilbert space averaging, Phys. Rev. E 73, 016139 (2006).
- [9] T. Mori and S. Miyashita, Dynamics of the density matrix in contact with a thermal bath and the quantum master equation, J. Phys. Soc. Jpn. 77, 124005 (2008).
- [10] M. Saeki, Relaxation method and TCLE method of linear response in terms of thermo-field dynamics, Physica A 387, 1827 (2008).

- [11] C. Uchiyama, M. Aihara, M. Saeki, and S. Miyashita, Master equation approach to line shape in dissipative systems, Phys. Rev. E **80**, 021128 (2009).
- [12] T. Mori, Natural correlation between a system and a thermal reservoir, Phys. Rev. A 89, 040101(R) (2014).
- [13] H.-B. Chen, N. Lambert, Y.-C. Cheng, Y.-N. Chen, and F. Nori, Using non-Markovian measures to evaluate quantum master equations for photosynthesis, Sci. Rep. 5, 12753 (2015).
- [14] G. Lindblad, On the generators of quantum dynamical semigroups, Commun. Math. Phys. 48, 119 (1976).
- [15] L. Fonda, G. C. Ghirardi, and A. Rimini, Decay theory of unstable quantum systems, Rep. Prog. Phys. 41, 587 (1978).
- [16] F. Jin, H. De Raedt, S. Yuan, M. I. Katsnelson, S. Miyashita, and K. Michielsen, Approach to equilibrium in nano-scale systems at finite temperature, J. Phys. Soc. Jpn. 79, 124005 (2010).
- [17] H. C. Donker, H. De Raedt, and M. I. Katsnelson, Decoherence and pointer states in small antiferromagnets: A benchmark test, SciPost Phys. **2**, 010 (2017).
- [18] P. Zhao, H. De Raedt, S. Miyashita, F. Jin, and K. Michielsen, Dynamics of open quantum spin systems: An assessment of the quantum master equation approach, Phys. Rev. E 94, 022126 (2016).
- [19] F. Bloch, Nuclear induction, Phys. Rev. **70**, 460 (1946).
- [20] R. Kubo, Statistical-mechanical theory of irreversible processes. I. General theory and simple applications to

- magnetic and conduction problems, J. Phys. Soc. Jpn. 12, 570 (1957).
- [21] A. Abragam, Principles of Nuclear Magnetism (Oxford University Press, London, 1961).
- [22] S. P. Slichter, Principles of Magnetic Resonance (Springer, Berlin, 1990).
- [23] A. Abragam and B. Bleeney, Electron Paramagnetic Resonance of Transition Ions (Clarendon Press, Oxford, 1970).
- [24] M. Nielsen and I. Chuang, Quantum Computation and Quantum Information, 10th ed. (Cambridge University Press, Cambridge, 2010).
- [25] M. W. Johnson, M. H. S. Amin, S. Gildert, T. Lanting, F. Hamze, N. Dickson, R. Harris, A. J. Berkley, J. Johansson, P. Bunyk, E. M. Chapple, C. Enderud, J. P. Hilton, K. Karimi, E. Ladizinsky, N. Ladizinsky, T. Oh, I. Perminov, C. Rich, M. C. Thom, E. Tolkacheva, C. J. S. Truncik, S. Uchaikin, J. Wang, B. Wilson, and G. Rose, Quantum annealing with manufactured spins, Nature 473, 194 (2011).
- [26] IBM, The quantum experience, (2016), http://www.research.ibm.com/quantum/.
- [27] H. A. Bethe, Zur Theorie der metalle: I. Eigenwerte und Eigenfunktionen der linearen Atomketter, Z. Phys. 71, 205 (1931).
- [28] L. Hulthen, Über das austauschproblem eines Kristalles, Arkiv Mat Astr Fysik, Band **26A**, 1 (1938) (Dissertation).
- [29] M. Gaudin, La Fonction D'onde De Bethe (Masson, Paris, 1983).
- [30] J. Lages, V. V. Dobrovitski, M. I. Katsnelson, H. A. De Raedt, and B. N. Harmon, Decoherence by a chaotic many-spin bath, Phys. Rev. E **72**, 026225 (2005).
- [31] S. Yuan, M. I. Katsnelson, and H. De Raedt, Origin of the canonical ensemble: Thermalization with decoherence, J. Phys. Soc. Jpn. 78, 094003 (2009).
- [32] S. Yuan, M. I. Katsnelson, and H. De Raedt, Giant enhancement of quantum decoherence by frustrated environments, JETP Lett. 84, 99 (2006).
- [33] S. Yuan, M. I. Katsnelson, and H. De Raedt, Evolution of a quantum spin system to its ground state: Role of entanglement and interaction symmetry, Phys. Rev. A **75**, 052109 (2007).
- [34] S. Yuan, M. I. Katsnelson, and H. De Raedt, Decoherence by a spin thermal bath: Role of spin-spin interactions and initial state of the bath, Phys. Rev. B 77, 184301 (2008).
- [35] F. Jin, K. Michielsen, M. A. Novotny, S. Miyashita, S. Yuan, and H. De Raedt, Quantum decoherence scaling with bath size: Importance of dynamics, connectivity, and randomness, Phys. Rev. A 87, 022117 (2013).
- [36] M. A. Novotny, F. Jin, S. Yuan, S. Miyashita, H. De Raedt, and K. Michielsen, Quantum decoherence and thermalization at finite temperatures within the canonical-thermal-state ensemble, Phys. Rev. A 93, 032110 (2016).
- [37] H. Tal-Ezer and R. Kosloff, J. Chem. Phys. 81, 3967 (1984).
- [38] C. Leforestier, R. H. Bisseling, C. Cerjan, M. D. Feit, R. Friesner, A. Guldberg, A. Hammerich, G. Jolicard, W. Karrlein, H.-D. Meyer, N. Lipkin, O. Roncero, and R. Kosloff, A comparison of different propagation schemes for the time-dependent Schrödinger equation, J. Comput. Phys. 94, 59 (1991).
- [39] T. Iitaka, S. Nomura, H. Hirayama, X. Zhao, Y. Aoyagi, and T. Sugano, Calculating the linear response functions of noninteracting electrons with a time-dependent Schrödinger equation, Phys. Rev. E 56, 1222 (1997).

- [40] V. V. Dobrovitski and H. A. De Raedt, Efficient scheme for numerical simulations of the spin-bath decoherence, Phys. Rev. E 67, 056702 (2003).
- [41] H. De Raedt and K. Michielsen, Computational methods for simulating quantum computers, in *Handbook of Theoretical* and Computational Nanotechnology, edited by M. Rieth and W. Schommers (American Scientific Publishers, Los Angeles, 2006), pp. 2–48.
- [42] K. De Raedt, K. Michielsen, H. De Raedt, B. Trieu, G. Arnold, M. Richter, Th. Lippert, H. Watanabe, and N. Ito, Massively parallel quantum computer simulator, Comput. Phys. Commun. 176, 121 (2007).
- [43] J. von Neumann, Mathematical Foundations of Quantum Mechanics (Princeton University Press, Princeton, 1955).
- [44] L. E. Ballentine, *Quantum Mechanics: A Modern Development* (World Scientific, Singapore, 2003).
- [45] A. Hams and H. De Raedt, Fast algorithm for finding the eigenvalue distribution of very large matrices, Phys. Rev. E **62**, 4365 (2000).
- [46] P. Reimann, Typicality for Generalized Microcanonical Ensembles, Phys. Rev. Lett. **99**, 160404 (2007).
- [47] C. Bartsch and J. Gemmer, Dynamical Typicality of Quantum Expectation Values, Phys. Rev. Lett 102, 110403 (2009).
- [48] S. Sugiura and A. Shimizu, Thermal Pure Quantum States at Finite Temperature, Phys. Rev. Lett. 108, 240401 (2012).
- [49] S. Sugiura and A. Shimizu, Canonical Thermal Pure Quantum State, Phys. Rev. Lett. **111**, 010401 (2013).
- [50] R. Steinigeweg, J. Gemmer, and W. Brenig, Spin-Current Autocorrelations from Single Pure-State Propagation, Phys. Rev. Lett. 112, 120601 (2014).
- [51] N. N. Bogolyubov, *N. N. Bogolyubov, Selected Works Vol.* 2 (in Russian, Naukova Dumka, Kiev, 1970), Chap. Elementary example of establishment of statistical equilibrium in a system coupled to a thermostat, pp. 77–98.
- [52] N. N. Bogolyubov Jr. and D. P. Sankovich, N. N. Bogolyubov and statistical mechanics, Russian Math. Surveys 49, 19 (1994).
- [53] B. V. Chirikov, Transient chaos in quantum and classical mechanics, Found. Phys. 16, 39 (1986).
- [54] V. Strokov, On convergence to equilibrium in strongly coupled Bogoliubov's oscillator model, Infi. Dimen. Anal., Quantum Probab. Related Topics 10, 573 (2007).
- [55] F. Jin, T. Neuhaus, K. Michielsen, M. A. Novotny, S. Miyashita, M. I. Katsnelson, and H. De Raedt, Equilibration and thermalization of classical systems, New J. Phys. 15, 033009 (2013).
- [56] J. Gemmer and G. Mahler, Finite quantum environments as thermostats: An analysis based on the Hilbert space average method, Eur. Phys. J. B 31, 249 (2003).
- [57] S. Goldstein, J. L. Lebowitz, R. Tumulka, and N. Zanghì, Canonical Typicality, Phys. Rev. Lett. 96, 050403 (2006).
- [58] S. Popescu, A. J. Short, and A. Winter, Entanglement and the foundations of statistical mechanics, Nat. Phys. 2, 754 (2006).
- [59] S. Nomura, T. Iitaka, X. Zhao, T. Sugano, and Y. Aoyagi, Linear scaling calculation for optical-absorption spectra of large hydrogenated silicon nanocrystallites, Phys. Rev. B 56, R4348 (1997).
- [60] D. Gelman and R. Kosloff, Simulating dissipative phenomena with a random thermal phase wavefunctions, high temperature application of the surrogate Hamiltonian approach, Chem. Phys. Lett. **381**, 129 (2003).

- [61] D. Gelman, C. P. Koch, and R. Kosloff, Dissipative quantum dynamics with the surrogate Hamiltonian approach. A comparison between spin and harmonic baths, J. Chem. Phys. 121, 661 (2004).
- [62] P. Reimann, Typical fast thermalization processes in closed many-body systems, Nat. Commun. 7, 10821 (2015).
- [63] S. Goldstein, T. Hara, and H. Tasaki, Extremely quick thermalization in a macroscopic quantum system for a typical nonequilibrium subspace, New J. Phys. 17, 045002 (2015).
- [64] A. Suárez, R. Silbey, and I. Oppenheim, Memory effects in the relaxation of quantum systems, J. Chem. Phys. 97, 5101 (1992).
- [65] P. Pechukas, Reduced Dynamics Need not be Completely Positive, Phys. Rev. Lett. **73**, 1060 (1994).
- [66] P. Gaspard and M. Nagaoka, Slippage of initial conditions for the Redfield master equation, J. Chem. Phys. 111, 5668 (1999).
- [67] M. Stephan and J. Docter, JUQUEEN: IBM Blue Gene/Q Supercomputer System at the Jülich Supercomputing Centre, J. Large-Scale Res. Facil. 1, A1 (2015).